# 2017

# Online Stock 3.0

**YAMATO** 

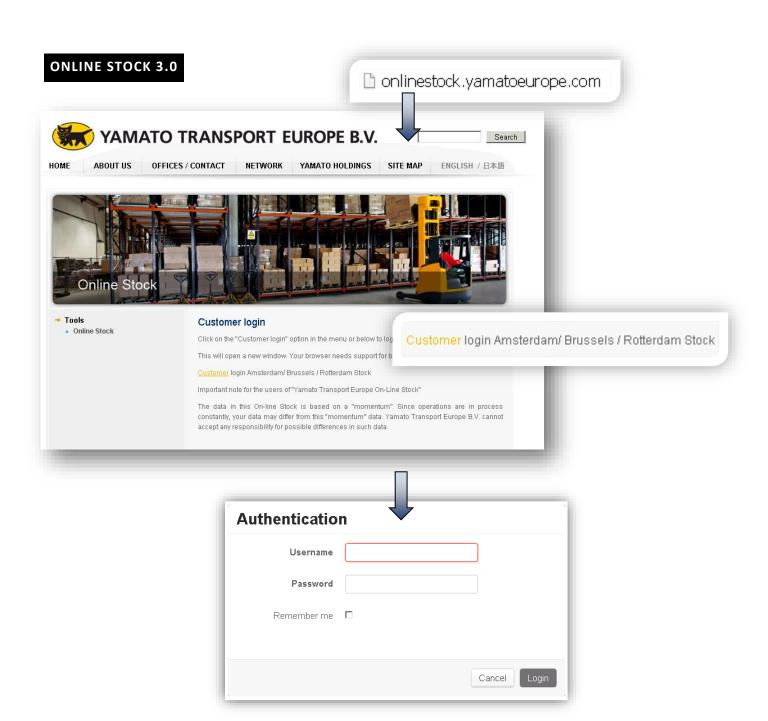
Stock History

Stock

Dion Sodenkamp
Yamato Transport Europe B.V.
2/27/2017

# TABLE OF CONTENTS

Online Stock 3.0	3
General Overview	4
Headings(1/2)	5
Headings (2/2)	6
Additional features(1/2)	7
Additional features(2/3)	8
Additional features(3/3)	9
Orders	10



#### **GENERAL OVERVIEW**

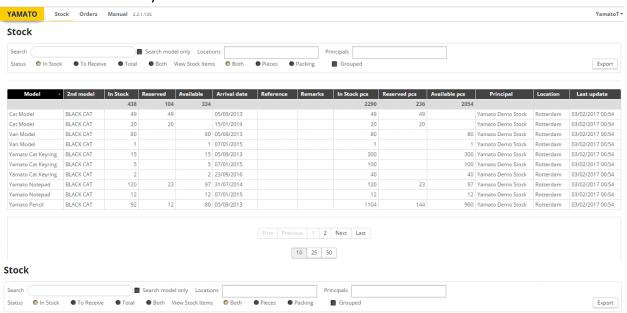
For convenient use IT added a search function in Yamato Online Stock 2.0. This can still be used to find your preferred models in an efficient manner.



The newest update contains small tweaks and fixes to improve the customer's experience.

The table has been updated to show the difference between physical and economical stock. It is now a simple overview with the balance of incoming goods, current stock and outgoing goods.

To select this overview you must select "Both" on the Status filter.



Instead of two drop-down lists, there are now two new text bars where you can type a principal and the location.



As you can see above there are two examples and by clicking your desired value from the list, it activates the selected principal/location. This brings us to the next point.

# HEADINGS(1/2)

Welcome to the next chapter! I will explain about the headings in this chapter.

For example: Their use, the definition and where to find them.

Let's start with the Model and 2<sup>nd</sup> Model headings.

It shows us the name of the product in the online stock and the 2<sup>nd</sup> model name.

The model name is an abbreviation of the product with the product number.

Model	2nd model
Cat Model	Cat Model
Van Model	Van Model
Yamato Cat Keyring	Yamato Cat Keyring
Yamato Pencil	Yamato Pencil

When you look further on the Excel-like structure, you can see the stock numbers, reserved products and the available products. The "Stock" heading shows the products you have, "Reserved" shows how much products that have been reserved for delivery to your customers and the heading "Available" shows the "Stock" minus the "Reserved" products which shows what the actual stock is. It also shows the goods per carton/box instead of single units.

Stock	Reserved	Available
275	4	271
50	0	50
100	0	100
25	0	25
100	4	96

In Stock nes	Reserved pcs	Available pcs
in Stock pcs	keservea pcs	Available pcs

These headings display the amounts per single product unit, these can be found on the right side of the table:

Total pcs	Reserved pcs	Available pcs
2490	236	2254

For example Yamato Pencil is a total of 100 in stock.

But they are actually (100x10). Then the following headings will display "1000".

After the "Available" heading you can view the arrival date and the reference numbers of the items in stock. A reference number is an identification number that has been specified during the shipping process. It can be any combination of letters and numbers.

This reference would be the number of a purchase order but can also be a customer number for example.

Arrival date	Reference
05/09/2013	120548932
05/09/2013	120548932
05/09/2013	120548932
05/09/2013	120548932

# HEADINGS (2/2)

Let's continue with the second part of the chapter "Headings" and as you can see; you have "Remarks", "Stock pieces", "Reserved pieces" and the "Available pieces".

Usually the fields of the remarks section are left blank. But for example when the goods are being rebooked or transferred, you can see "Rebooked" or "Transfer".

Remarks	Stock pcs	Reserved pcs	Available pcs 🔺
	1850	48	1802
	50	0	50
	100	0	100
	500	0	500
	1200	48	1152

Stock pieces stand for the amount of pieces in stock. The reserved shows pieces that have been reserved and the available pieces section shows the actual available pieces in stock.

And now we have arrived at the last 3 headings, the principals, locations and the latest update. The principal section shows us the related principal to the model in stock.

The location shows us where the stock has been stored.

And the latest update shows you when the actual values of the stocks have been updated.

Principal	Location	Last update
Yamato Demo Stock	Rotterdam	05/09/2013 10:50
Yamato Demo Stock	Rotterdam	05/09/2013 10:49
Yamato Demo Stock	Rotterdam	05/09/2013 10:49
Yamato Demo Stock	Rotterdam	05/09/2013 11:32

# ADDITIONAL FEATURES(1/2)

The online stock system also has a couple filters which will be explained in this chapter. The first filter you will see is the "Status filter" which gives you three options;



"In stock" shows which models you have in stock:

Model	•	2nd model	In Stock	Reserved	Available	Arrival date
			438	104	334	
Cat Model		BLACK CAT	49	49		05/09/2013
Cat Model		BLACK CAT	20	20		15/01/2014
Van Model		BLACK CAT	80		80	05/09/2013
Van Model		BLACK CAT	1		1	07/01/2015

"To Receive" shows you which models you still have to receive.



Model -	2nd model	To Receive	Reserved	Available	Arrival date
		100		100	
Yamato Truck	Yamato Truck	100		100	10/03/3217

"Both" simply shows both the "In Stock" and "To Receive" models.



In Stock	To Receive	Reserved	Available
438	100	104	434

"Total" shows you the economically available amount:



Total Reserved		Available
538	104	434

#### **ADDITIONAL FEATURES(2/3)**

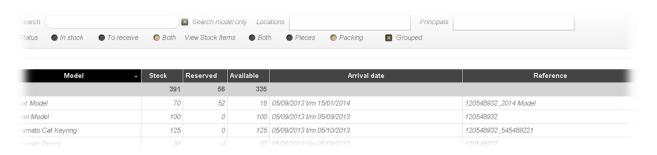
The second filter you will see is the "View Stock Items filter" which also gives you three options;



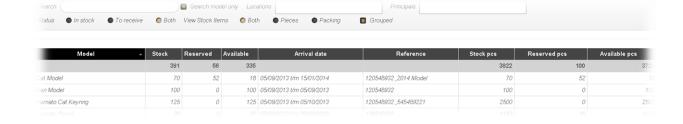
"Pieces" shows you the pieces in stock.



"Packing" shows you how many you have in packages.



And "Both" simply just shows you the pieces and the packing together.



#### ADDITIONAL FEATURES(3/3)

We have arrived at the latest section of the "Additional Features" chapter! The latest filter is the little checkbox on the right with "Grouped" next to it.

# Grouped $\square$

Yamato Cat Keyring	Yamato Cat Keyring	25	0	25	05/09/2013	120548932
Yamato Cat Keyring	Yamato Cat Keyring	100	0	100	05/10/2013	545489221

The unchecked box shows you the same models with different arrival dates and order references. But when you check the box, you will get this as a result:

### Grouped 🔽

As you can see, all the different order references have been added into one single line.

Yamato Cat Keyring	125	0	125	05/09/2013 t/m 05/10/2013	120548932 ,545489221

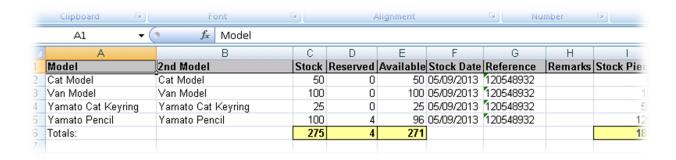
This is much more convenient for our users.

It puts every stock of a model (in this case the "Yamato Cat Keyring") together.

This allows you to see the total amount of your model in stock.



When you click on the "Export" button, it will export the online stock into an Excel document.



# **ORDERS**



New orders: This shows an overview of all the new orders which recently have been added.

Date	Reference	Packaging	Packaging details	Pieces	Model	Customer	Customer city
				52			
15/01/2014	FIRST 2014	2	CARTON	2	Cat Model	YAMATO TRANSPORT BV PARIS	PARIS
15/01/2014	FIRST 2014	50	CARTON	50	Cat Model	YAMATO TRANSPORT BV PARIS	PARIS

Orders in process: This shows an overview of all the orders that are being processed, this includes order picking, packing and preparing for the shipment.

Date	Reference	Packaging	Packaging details	Pieces	Model	Customer	Customer city
				48			
02/04/2014	1247457	4	CARTON	48	Yamato Pencil	YAMATO TRANSPORT BV PARIS	PARIS

Orders shipped: This shows an overview of all the orders that have been shipped. These orders have been sent to the customer.

Date	Reference	Packaging	Packaging details	Pieces	Model	Customer	Customer city
				48			
02/04/2014	Customer	4	CARTON	48	Yamato Pencil	YAMATO TRANSPORT BV PARIS	PARIS

No filter: Is an overview of every order entered in the database.



With the grouping filter on "None" it shows all the orders separated. It shows you the same models with different dates and reference numbers on different lines. But when you check the box on Reference or Model. Then everything gets added into one single line. This is much more convenient for our users. It puts every order of a model (in this case the "Cat Model") together.

This allows you to see the total amount of



When filtered on Reference it shows all the orders grouped together with the same reference number.

YTE Reference		YTE Reference
	-	
50.213746	50 213	746, 50.213746
50.213746	00.270	740, 30.270740